#### Radio data and the VO

- thoughts of an astronomer -

#### Katharina Lutz

CDS / CNRS / Observatoire Astronomique de Strasbourg





Observatoire


astronomique

de Strasbourg | ObAS



#### My background

- HI in local galaxies
- Targeted observations and archival observations
- Mostly ATCA





#### Radio astronomy so far


- For those who applied for observations:
  - Observe
  - Retrieve
  - Reduce
  - Use and Publish

• For everyone else:



#### Future





# An astronomer's questions for archives

- I. Has an object been observed in a particular telescope set-up?
- II. How can I access the data?
- III.In which state is the data?
  - Data cubes: has the data been reduced in a way that is useful for my science goals?
  - Visibilities: how do I turn the visibilities into science ready data products?

#### Has an object been observed?


- Options: Tables or potentially MOC
- Important informations for me:
  - Exposure time
  - Array configuration
  - Correlator (Detector) Set-up
  - "Field of View"
- Table should be easy to query



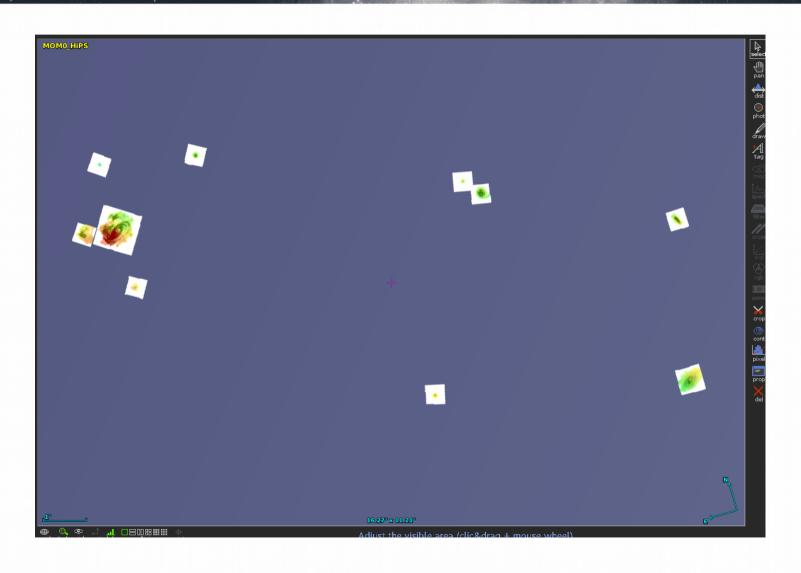
#### Demo THINGS HiPS

- Already super useful
- BUT only Moment maps and not entire cubes
   → probably because different central frequencies?
- What is still needed:
  - Deal with different central frequencies
  - Be able to show frequency or velocity of current plane

## THINGS moment 0 maps in Aladin




# Add moment 1 maps



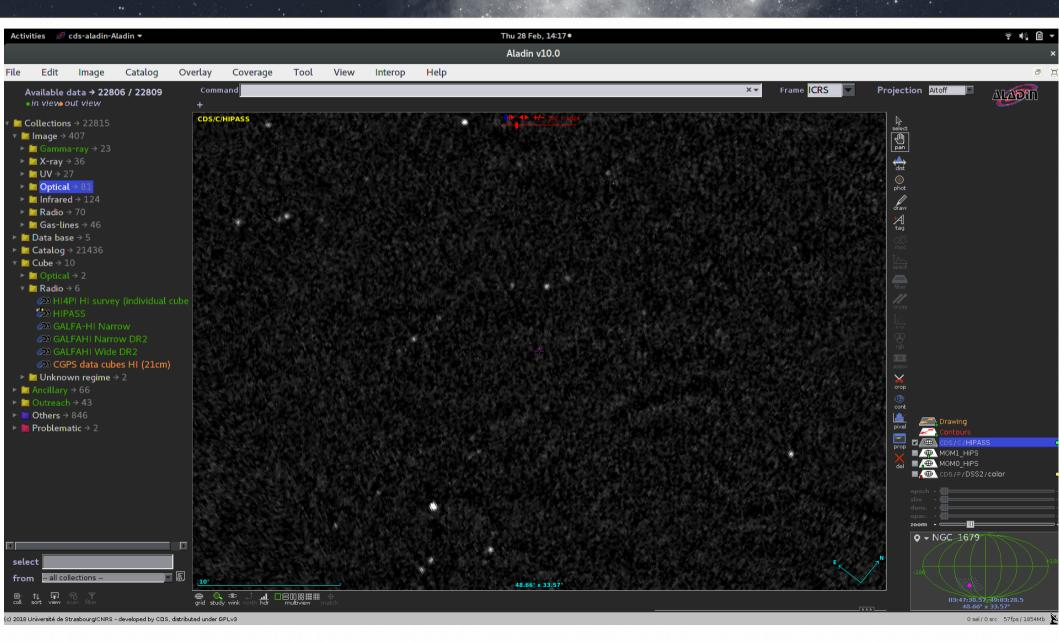
# Overlay on optical images



#### HI contours on optical images



#### HIPASS on the VO





#### How to access the data?

- Download from an online query form through a webpage?
- Get from an ftp service?
- Use of VO tools/ services?
- Send an email?
- Do I need an account?
- Where are calibration/auxiliary files?

#### How to access the data?

- Download from an online query form through a webpage?
- Get from an ftp service?
- Use of VO tools/ services?
- Send an email?
- Do I need an account?
- Where are calibration/auxiliary files?

e.g. load data into
Jupyter Notebook
with standard Python
VO packages, reduce
data there



#### Accessing science ready data

- It seems that (many/some?) fellow radio astronomers do not trust data that they did not reduce themselves...
- Provenance and published reduction pipelines are very important!
- Some set-ups might provide e.g. emission line and continuum observations at the same time, would need to provide both.



### Accessing science ready data

- Great for colleagues from other wavelengths, makes data more accessible for everyone:)
- Interesting for data mining experiments.



- Usually not an option for astronomers without a radio background.
- Requirements for computing power and storage increase, starting to be beyond what average astronomer can access.
- If an astronomer is familiar with radio data, they might be able to optimise the data for their science use case (also true for calibrated visibilities).



- Reduced data cubes accessible through VO protocols.
- Public reduction pipeline so that researchers can understand what happened to the data.
- Raw data but considering future large data sets rather "code to data" approach than vice versa.